

Ollscoil Teicneolaíochta an Atlantaigh

Atlantic Technological University

ATU Student Guide to Online Registration

V1.1

Introduction

This guide contains step-by-step instructions on how to complete your course registration online via Self-Service Banner.

You can follow the instructions from beginning to end or select a specific section from the list below.

Different categories of student will have different activities to complete as part of registration. This guide will cover all activities, but you only need to complete the activities that appear in your Self-Service Banner.

Introduction1
What do I need to register?2
How to Login into Self Service Banner
Registration Notification
Understanding the Page Layout5
Completing Action Items
Personal Details7
Contact Details
Address Details:
Emergency Contact Details:
Nationality11
Additional Information12
PPS Number
SUSI ID15
Upload a Photo
HEA Access Survey
Confirm Programme Details:
Pay Fees
Confirm Enrolment
Next Steps

What do I need to register?

- 1. You must have received your email inviting you to register.
- 2. You must have set-up your ATU Account and have your ATU login details. Please refer your registration email to for further information.
- 3. You will need a laptop or computer to complete online registration. We recommend that you do not use a mobile or tablet.
- 4. During registration you will be required to confirm some personal information including your PPS number (if you have one), SUSI ID (if applicable), your emergency contact details and details of your previous third level qualifications (if applicable). Please have this information ready before completing online registration.
- 5. If you will be making a full or partial fee payment, you will need a debit or credit card.
- 6. New students will also be asked to upload a photograph during registration. The photo should meet standard <u>passport photo requirements</u> (i.e. it should be a clear image of yourself looking directly at the camera. There should be no obstructions or other people in the photo.) The image file must be less than 150KB and saved as JPG/JPEG file type. Please have a suitable photo available before completing online registration.

How to Login into Self Service Banner

You will receive an email once you are eligible to register.

This email will contain a link to Self-Service Banner.

Please use your ATU login details to access Self-Service Banner.

If you are a new student, you will need to set-up your ATU account before you can begin registration. Please refer to your registration email for further information.

Registration Notification

After logging into Self-Service Banner, a notification will appear in the top right corner.

You should select 'View Action Item(s)' to proceed to online registration.

If you have received an email inviting you to register, but do not have a notification, please contact your Admissions/Registration team for assistance.

If you accidently select 'Dismiss', you will need to log out of Self-Service Banner and log back in again to see the notification again.

	*	٩	Studen	nt McTest	1
A You have review.	e active action	item(s) availa	able for yo	ur
	View Action Item(s) Dismiss		;		

Understanding the Page Layout

You will be directed to online course registration.

On the right hand side, there will be instructions on how to complete registration.

On the left hand side, you will see a list of registration activities. These are known as 'Action Items'. Each Action Item will have a title, brief instructions about the action item and a status.

The status of 'Pending' means the action item is incomplete.

The status of 'Completed' means that the action item is complete.

Action Item Processing	
Welcome You have the following items that require your attention.	
ATU Registration	ATU Registration Welcome to ATU registration. Please complete the action items for online er the left and updating/confirming the information on the right Please email below with queries/problems when registering:
End Date:18/08/2023 Personal Details Completed	registration office at onlinestudentreg.galwaymayo@atu.ie or gspdreg.galwa or taught postgraduate student. User Guides and videos:
Response saved on: 15/08/2023 Current Response: I confirm my details are correct. Please review your personal details and confirm the details are correct	Note these will open up as a new browser window so you can open the with registration. Registration Video Guide Step by step guide to online registration

Completing Action Items

To complete an action item, please click on the action item. The action will then appear in the right hand side.

Some action items will require you to review or provide information. Alternatively, you may be asked to complete a survey, upload a photo or take other action.

At the end of every action item, you will need to check the box 'I confirm my details are correct' and then click the blue 'Confirm' button.

Once you complete an action item, the status will change to 'Completed'. You will need to complete every action item to register.

To complete the next action item, click on the action item box and repeat the process.

Action Item Processing	
Welcome You have the following items that require your attention.	
ATU Registration	Preferred first name Stu
Instructions	Date of birth 11/09/2001
End Date:18/08/2023	Gender identification Male ~
Personal Details Completed Response saved on: 15/08/2023	Gender Male
Current Response: I confirm my details are correct.	Preferred pronoun He/Him 🗸
Please review your personal details and confirm the details are correct	I confirm my details are correct.
End Date:18/08/2023	
Contact Details Pending	Confirm

Personal Details

Please review your personal details and update as appropriate.

The information in the greyed-out boxes cannot be edited. If this information is incorrect, please contact your Admissions/Registration team for assistance.

All sections marked with an asterisk* are mandatory and must be completed.

Your Personal Details	
First name Student	
Middle name	
Last name McTest	
Preferred first name Stu	
Date of birth 11/09/2001	
Gender identification Male	~
Gender Male	
Preferred pronoun He/Him	~
Confirm	

Contact Details

Please review the information and update as appropriate.

<u>Email Address</u>: You should have one email address selected as 'preferred'. To make an email address preferred, select the preferred box beside the chosen email address. A blue tick will appear beside the email.

<u>Phone Number:</u> You should have one phone number selected as primary. To make a phone number primary, select the primary box beside the chosen phone number. A blue tick will appear beside the primary phone number.

Please delete any incomplete or empty lines for email addresses or phone numbers. To delete an email or phone number, select the delete box.

Email	Contact Details Addresses enter at least one email address	that we can contact you on.		
Delete	Email Type	Email Address		Preferred
	Personal E-mail via Web 🖌	Mctestystu@gmail.com		
Phone	Email Address Numbers enter at least one phone number	that we can contact you on		
Delete	Phone Type	Phone Number	Primary	
	Mailing/Correspondence 🗸	1235648952		
	Mobile 🗸	087123456		
	Phone Number D			
Confi	rm			

Address Details:

This page details your primary and secondary (term time) addresses.

Only your secondary address can be updated. If you need to make changes to your primary address, please contact your Admissions/Registration team for assistance.

All sections marked with an asterisk* are mandatory and must be completed.

Your Address Details
Primary Address
Address Line 1 * Test Address line 1
Address Line 2 Test Address line 2
Address Line 3 Test Address line 3
Town/City* Galway
Eircode/Postcode * H12345
County GY
Country * IRL
Add New Primary Address

Secondary Address
Address Line 1 ** term address line 1
Address Line 2 term address line 2
Address Line 3 term address line 3
Town/City* * Galway
Eircode/Postcode* * H51
County Galway
Country ** Ireland (Incl Ni)
Add New Secondary Address
OI confirm my details are correct
Confirm

Emergency Contact Details:

Please review the information and update as appropriate.

All sections marked with an asterisk* are mandatory and must be completed.

Secondary Emergency Contact
First Name * * Daddy
Last Name* * mc test
Relationship * * Father
Area Code * 091
Phone Number * * 123456
Address Line 1 TEST MAILING 1
Address Line 2
Address Line 3
Town/City Galway
Eircode/Postcode H12345
Country Ireland (Incl Ni)
I confirm my details are correct. Confirm

Nationality

Please review the information and update as appropriate.

The information in the greyed-out boxes cannot be edited. If this information is incorrect, please contact your Admissions/Registration team for assistance.

Once complete, please select 'I confirm my details are correct' and click confirm.

Nationa	ality Details
Your Na	tionality
Citizenship	EU 🗸
Country of Bir	th Ireland (incl NI)
Nationality	Ireland (Incl Ni)
Residency	EU Resident
Γ	
OI confirm	n my details are correct.
Confirm	

Additional Information

Please review the information and update as appropriate.

How you should complete this page will depend on the highest level of qualification that you have <u>already</u> completed.

If you have completed a third level qualification (e.g. Higher Certificate, Bachelor, Masters etc) you should complete all questions.

If you have only completed a secondary level qualification (e.g. Leaving Certificate, High School Diploma, A-Levels) you do <u>not</u> need to provide the name of your institution that you attended, the dates of attendance or your date of graduation.

Once complete, please select 'I confirm my details are correct' and click confirm.

Additional Information I have spent 3 of the last 5 years in an EU country and can produce documentation to verify this if required. YES * What is your highest qualification? Leaving Certificate (NFQ Level 4/5 * Last institution attended: Secondary School including (Voca	All students to complete these questions
Name of institution attended?	Only complete if you have a third level qualification.
Are you entering through a Government initiative? No Are you entering through one of the following schemes? No I confirm my details are correct. Confirm	All students to complete these questions

Government initiatives and schemes:

If you are entering via one of the initiatives or schemes listed in the drop down menu, please select the appropriate choice.

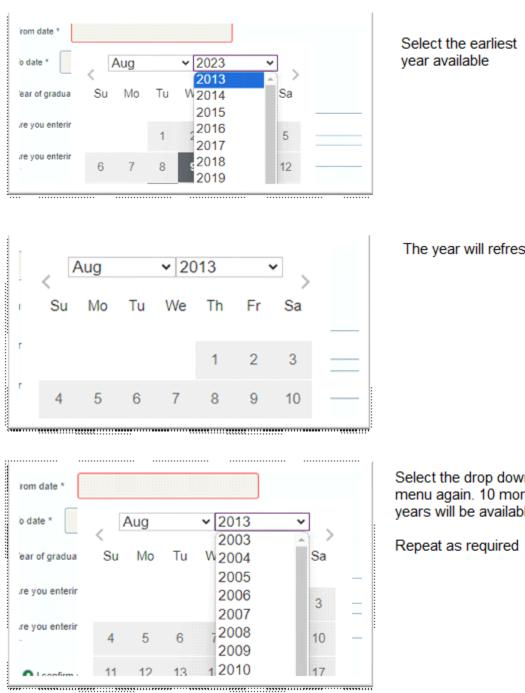
If you are not entering via one of these schemes, please select 'No'.

From Date/To Date:

When you enter a date, you will be directed to a calendar format. Only the previous 10 years will display in the drop down menu.

If you require an earlier date, please select the earliest year available. When you click on the year menu again, if will now display another 10 years.

Repeat this process until you locate the year you require.



The year will refresh

Select the drop down menu again. 10 more years will be available.

PPS Number

A personal public service (PPS) number is a unique reference number that is used by the Government of Ireland. Learn more about PPS numbers <u>here</u>.

If you have a PPS Number, select 'Yes' and enter your PPS Number.

If you don't have a PPS Number, select 'No'.

Please note that all Irish Citizens are required to provide their PPS number. If you are not an Irish Citizen but have a PPS number, please also provide it.

Once complete, please select 'I confirm my details are correct' and click confirm.

PPS Number Do you have a PPS Number
[◯] NO
PPS number is mandatory for Irish Citizens, please select YES and enter the number Non-Irish Citizens that hold a valid PPS number, please select YES and enter the number If you do not hold a valid PPS number, please click No
PPS Number * XXXXXXXXX
Г
O I confirm my details are correct
Confirm

SUSI ID

Universal Support Ireland (SUSI) is Ireland's national awarding authority for further and higher education grants for approved full time third level courses. Learn more about SUSI <u>here</u>.

If you have applied for a SUSI Grant, select 'Yes' and enter your SUSI Grant Application Number.

If you don't have a SUSI Grant Application Number, select 'No'.

Once complete, please select 'I confirm my details are correct' and click confirm.

SUSI ID Do you have a SUSI ID
O YES
Please note it is compulsory to answer Yes/No If your answer is yes then please enter your SUSI Grant Application Number
SUSI ID XXXXXXXX
Confirm

Upload a Photo

You are required to upload a photo of yourself for your ID Card.

The photo should meet standard <u>passport photo requirements</u> i.e. it should be a clear image of yourself looking directly at the camera. There should be no obstructions or other people in the photo.

The image file must be less than 150KB and saved as JPG/JPEG file type.

If your image is over 150KB please resize the image or use a different image.

Once you have a suitable image, please follow the steps below to upload your photo:

- Check the confirm box and then click on the paperclip. (If you do not check/tick the confirm box first, the paperclip will not work).
- A new screen will appear.
- Select 'Choose file' to locate your image.
- Select 'Upload'.
- Your chosen file will appear under 'Document Name'. You can view image or delete your image using the action icons.
- Exit the smaller pop-up screen
- Select the blue 'Confirm' button.

After you click 'Confirm', the action item status should change from 'Pending' to 'Completed'. If this does not happen, your image size or file type may not be supported.

Please the check the image size/file type and edit as appropriate. Alternatively please upload a new image.



Click confirm and then select the paperclip icon

Attachments

Maximum Attachments: 1

Choose file Test Image jpg

Document Name

×

Upload

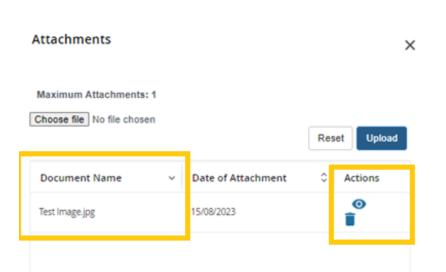
Actions

Reset

¢

Select ' Choose File' to locate your image.

Once located, select 'Upload'



Date of Attachment

No Results Found

v

You can view or delete your image using the action icons.

Close the pop-up screen to return to registration.

HEA Access Survey

The Equal Access Survey is an annual, voluntary set of questions asked of first year full-time and part-time undergraduate students to Higher Education Authority (HEA)-funded institutions. Further information is available <u>here</u>.

We encourage all students to complete the survey, but it is not mandatory.

If you want to complete the survey, click 'Yes' and the survey will appear.

If you do not want to complete the survey, click 'No'

All stud	ents i	must s	select	t 'confi	rm'	and	click	the	confirm	button.	<u>This is</u>	s req	uired
even if	you d	lo not	comp	<u>olete th</u>	ie s	surve	<u>y.</u>						

Responses to the Equal Access questions are used by the Higher Education Authority (HEA) resources for equality of access to higher education. All students are encouraged to answer are not mandatory and non-response will not prevent your registration at college or affect your support. Non-response may, however, have implications for the amount of State funding that and to the supports available for students. For more information, see www.hea.ie/access

Survey Complete

Confirm	
Confirm	

Confirm Programme Details:

Please review the information and check that it is correct.

You will not be able to edit this page. If this information is incorrect, please contact your Admissions/Registration team for assistance.

Once complete, please select 'I confirm my details are correct' and click confirm.

Stage / Year	
First Year Student	
Student type	
New First Time	
Full/Part time indicator	
Full Time	
O I confirm my details are correct	
Confirm	

Pay Fees

Please refer to your registration email for further information about your tuition fees and payment methods.

All students will be asked if they want to make a payment at registration.

The actions you should take will depend on how much of a payment you want to make. Please see the links below for detailed instructions.

- I do not want to make a payment
- I want to make a full payment
- I want to make a partial payment

Important Notes

In the final stages of making a payment (full or partial) you will be directed to a 'Billing Information' page. You should input the details of the debit/credit <u>card</u> <u>holder</u> in this page.

Some banks/ cards will have transaction limits. For example, you may only be able to pay a certain amount per transaction or spend a certain amount per day. If there is a transaction limit on the card, you may need to make multiple smaller transactions instead of one full payment.

I DO NOT WANT TO MAKE A PAYMENT

- Select 'No'
- Select 'Continue'
- Check' Continue'
- Select 'Confirm'
- The action item status should change from 'Pending' to 'Completed.

		Please select YES to make a full payment no
	End Date:24/08/2023	
<u>SUSI ID</u>	Pending	Г
If you have a SUSI ID number, please select Yes, otherwise select No.		YES NO
Programme Details	End Date:24/08/2023 Pending	Continue
Please check your programme details Any incorrect details please contact: registration office at onlinestudentreg.galwaymayo@atu.ie or gspdreg.galwaymayo@atu.ie if you ar CPD or taught postgraduate student.	e a Part-time,	You can make a part payment now by clic If you are not making a payment at this point
		IMPORTANT: if you select to make a payment
Payment Options Response saved on: 17/08/2023 Current Response: Continue	End Date:24/08/2023 Completed	
Payment Options		O Continue
	End Date:24/08/2023	
Confirm Enrolment	Pending	Confirm
Student declaration and final registration step.		
	V	

I WANT TO MAKE A FULL PAYMENT

Step 1:

- Select 'Yes
- Select 'Continue'
- Select 'Pay Now'
- You will be directed to a 'Billing Information' screen where you will be asked to input the details of the debit/credit <u>card holder</u>.
- Select 'Continue to Payment'. You will then be asked for the card details.

Payment Options

PAYMENT OPTIONS

Fees can either be paid in full during the online registration process, or

Please select YES to make a full payment now. Please select NO to m





Press the 'Pay Now' button below to continue with your paymen

0	
Pay Now	
_	

Step 2:

- After you have made a payment, you will need to return to the payment action item in Self-Service Banner.
- Select 'Continue' and 'Confirm' to complete the action item.
- The action item status should change from 'Pending' to 'Completed.

Payment Options Response saved on: 17/08/2023 Current Response: Continue Payment Options	End Date:24/08/2023 Completed		Continue
Confirm Enrolment Student declaration and final registration step.	End Date:24/08/2023 Pending	•	Confirm

WANT TO MAKE A PARTIAL PAYMENT

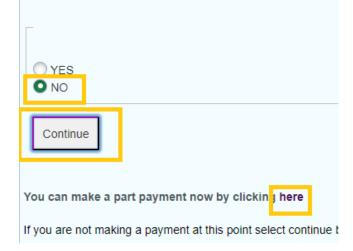
Step 1:

- Select 'No'
- Select 'Continue'
- Click the part payment link.

PAYMENT OPTIONS

Fees can either be paid in full during the online registration pr

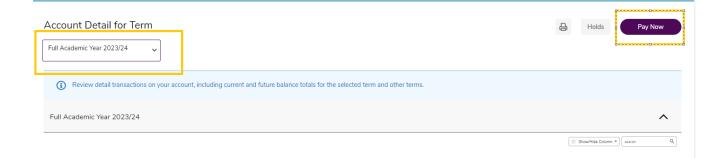
Please select **YES** to make a full payment now. Please select student self-service.



Step 2

You will be directed to a new page - 'Account Detail for Term'.

- Select the current academic year
- Select 'Pay Now'



Step 3:

A pop-up screen will appear.

- Select the current academic year
- The amount under 'Net Term Balance' can now be edited
- Input the amount that you want to pay
- Select 'Pay Now'
- You will be directed to a 'Billing Information' screen where you will be asked to input the details of the debit/credit <u>card holder</u>.
- Select 'Continue to Payment'. You can then enter the card details.

Payment

	against the term to make the payment. Upon alance amount can be edited.
Terms	Net term balance
 Full Academic Year 2023/24 	24
 Full Academic Year 2022/23 	£0.00
Full Academic Year 2021/22	€0.00
O Full Academic Year 2020/21	€0.00
O Full Academic Year 2019/20	€0.00
Full Academic Year 2018/19	€0.00
Full Academic Year 2017/18	€0.00
Full Academic Year 2016/17	€0.00
Amount pavable:€20.00	

>



Step 4:

- After you have made a payment, you will need to return to the payment action item in Self-Service Banner.
- Select 'Continue' and 'Confirm' to complete the action item. The status should change from 'Pending' to 'Completed.

Payment Options Response saved on: 17/08/2023 Current Response: Continue Payment Options	End Date:24/08/2023 Completed	Continue
Confirm Enrolment Student declaration and final registration step.	End Date:24/08/2023 Pending	Confirm

Confirm Enrolment

This should be the final action item that you complete.

All your other action items should have the status of 'Completed'

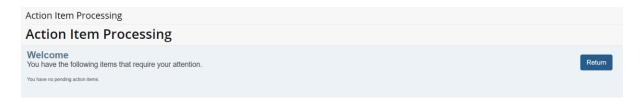
If you have any action items that still have a status of 'Pending', please return to that action item and take appropriate action. (Note: you may have forgotten to confirm that your details are correct and click on the confirm button)

All students are required to read and accept the student declaration.

Check 'Confirm' and then select 'Confirm Enrolment'.

Student Declaration	
STUDENT DECLARATION	
I declare that the information I have submitted is true and accurate. I agree to abide by the Rules, Regulations, Policies and Procedures of Atlantic Technological Ur	iversity as set out in the code
of Student Conduct HERE and the relevant sections of the ATU Website.	
I have read the student privacy statement and understand how my personal data will be processed.	
Confirm	
Confirm Enrolment	

After you confirm your enrolment, you will receive a message confirming that there are no pending action items remaining.



Next Steps

24 hours after registering, you will be able to access your course material via Moodle.

Please refer to the Induction and Student Hub for further support and guidance for beginning or continuing your studies.